University of Central Florida

Annual Institutional Effectiveness Assessment Report

September 18, 2015



Agenda

- Purpose of Assessment
- Key Milestones
- Results and Changes
 - 2013-14 results
 - Implemented (2013-14) and planned (2014-15) changes
 - Alignment between strategic planning and assessment
- > SACSCOC
- Evidence of improvement poster presentations



Integrated Approach





Key Milestones

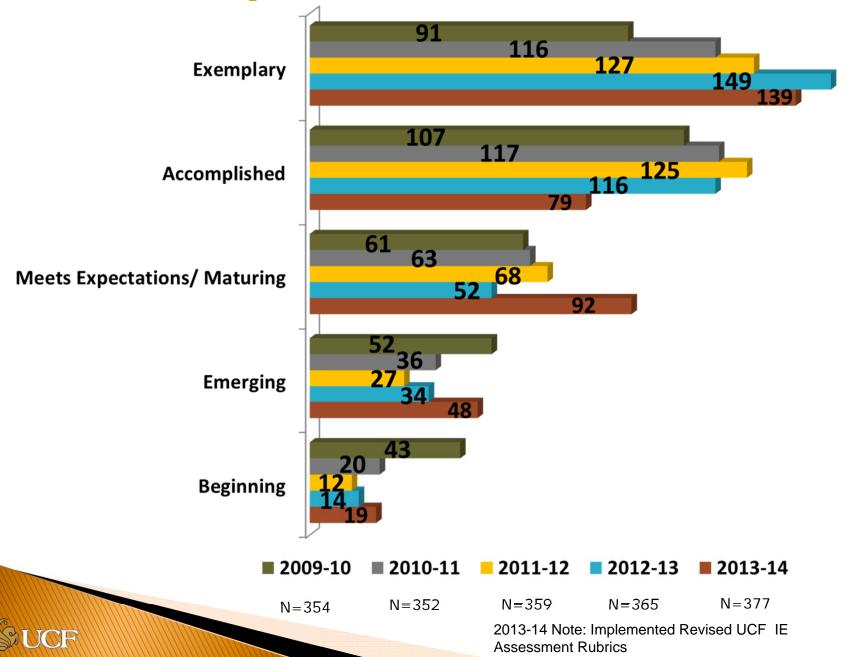
2011 Rubric Reports 2012 SACSCOC Fifth Year Report 2013
Enhanced
Assessment
Rubrics &
Templates
Conducted
Assessment
Audits

2014-15
Prepared
Response
Assessment
Standard
SACSCOC
Reaffirmation

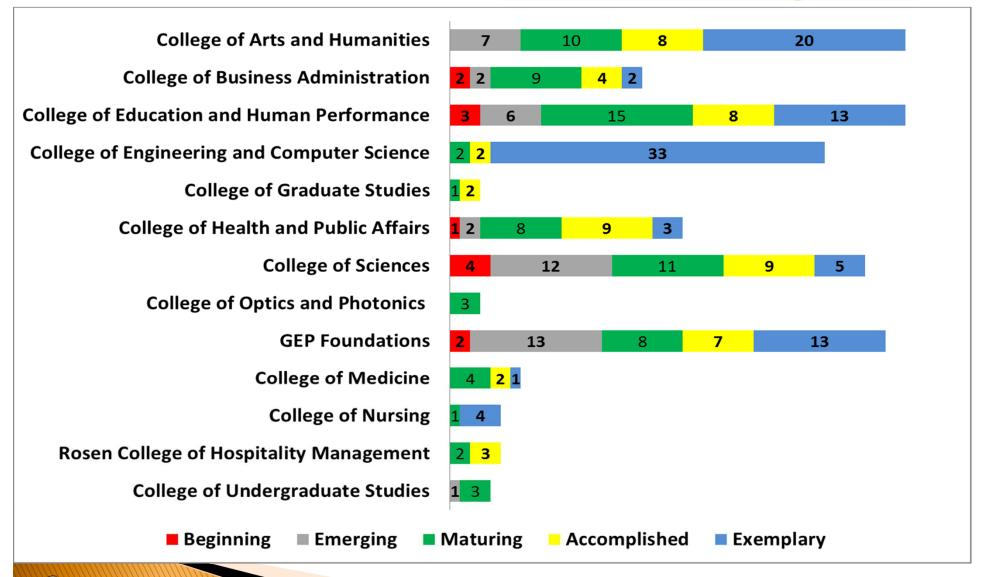
2015-16
SACSCOC
Offsite and
Onsite
Review
Committees

2010 Aligned Strategic Plan 2009 Assessment Rubrics 2008 Enhanced Web Reports 2006 SACSCOC Reaffirmation 2002 Web Enabled Reports 2001 OEAS Established 1996 UAC Established

Improved Performance

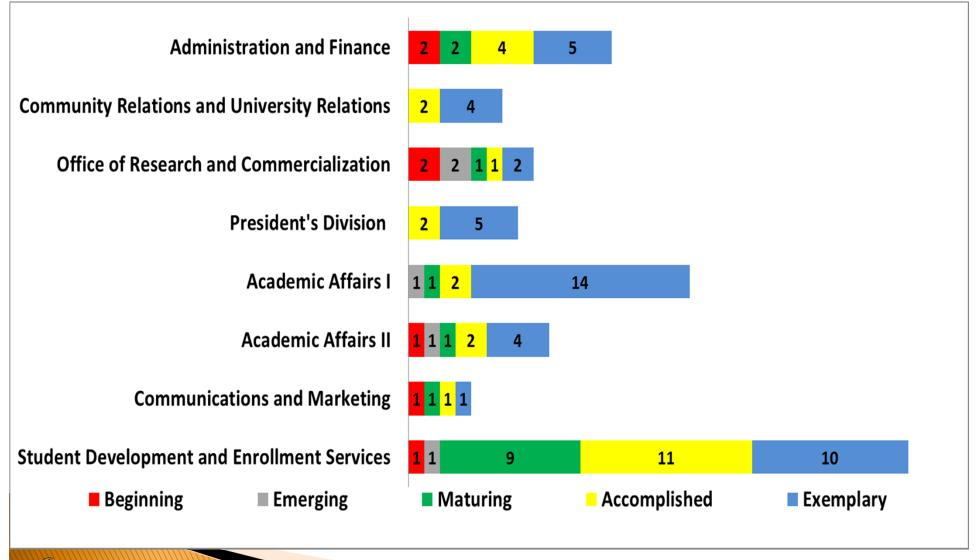


Divisional Review Committee Ratings 2013-14 Results for <u>Academic Programs</u>





Divisional Review Committee Ratings 2013-14 Results for <u>Administrative Units</u>





Implemented and Planned Changes 2013-14

_			•
Λ	\sim	lem	
\boldsymbol{A}	. a ()		
, , ,	<i>-</i> u u		

Changes to Academic Process	Frequency	Percentage
Modify Frequency or Schedule of Course	29	15%
Make Technology Related Improvements	32	16%
Make Personnel Related Changes	33	17%
Implement Additional Training	27	14%
Revise Advising Standards or Process	27	14%
Revise Admission Criteria	9	5%
Other implemented or planned change	37	19%
Total	194	100%

Changes to Curriculum	Frequency	Percentage
Revise and/or Enforce Prerequisites	8	6%
Revise Course Sequence	7	5%
Revise Course Content	39	29%
Add Course	33	25%
Delete Course	7	5%
Other implemented or planned change	41	30%
Total	135	100%

Implemented and Planned Changes 2013-14

Administrative		
Changes to Operation	Frequency	Percentage
Revamp Services or Modify Processes	38	25%
Make Technology Related Improvements	24	16%
Make Personnel Related Changes	19	13%
Implement Additional Training	27	18%
Add new service(s) or program(s)	20	13%
Delete service(s) or program(s)	2	1%
Other implemented or planned change(s)	21	14%
Total	151	100%



IE and Strategic Plan Alignment

- ➤In 2014-15, 79% of plans articulated a strategic plan relationship
- ➤ 2014-15 IE plans strengthened strategic plan association through enhanced rubrics, reporting templates and mentoring



SACSCOC Reaffirmation

➤ 3.3.1 Institutional Effectiveness- a very critical standard

- 3.3.1.1 educational programs, to include student learning outcomes
- 3.3.1.2 administrative support services
- 3.3.1.3 academic and student support services
- 3.3.1.4 research within its mission, if appropriate
- 3.3.1.5 community/public service within its mission, if appropriate
- >10 years of evidence from Institutional Effectiveness assessment reports



Evidence of Improvement Poster Presentations



Thank you!

