



Key Milestones

Aligned Strategic Plan	Assessment Rubrics	Enhanced Web Reports	SACSCOC Reaffirmation	Web Enabled Reports	UAC and OEAS Established
2010	2009	2008	2006	2002 1	996-2001

2011	2012	2013	2014	2015-2016	2017-2018
	SACSCOC Fifth Year Report	Assessment Rubrics and Templates; Conducted	Assessment Standard for	SACSCOC Offsite and Onsite Review Committees	Aligned to UCF Collective Impact Strategic Plan



Integrated Approach



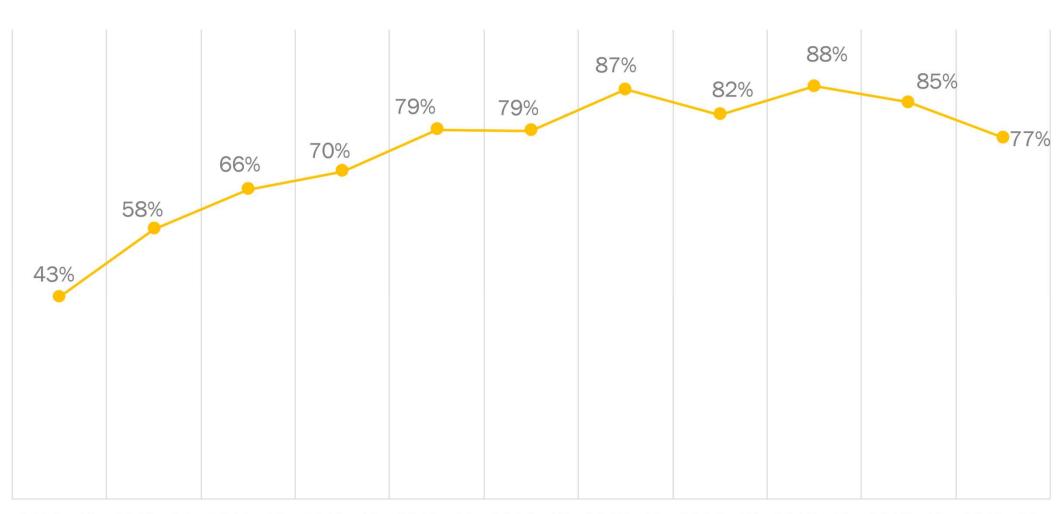


Similarities and Differences

IE Assessment	Program Reviews	Strategic Planning				
Formative	Summative	Integrated; Highly formative and summative				
Evidence-based decisions	Evidence-based decisions	Evidence-based decisions				
Supports continuous quality improvement	Evaluates current status	Integrates current status, ongoing improvements, and future requirements				
Possible budgetary impact	Possible budgetary impact	Major contributor to budgetary decisions				
Opportunity to stre	ngthen alignment of	planning processes				



% of Assessment Plans with a Relationship to UCF Strategic Plan



 $2009 - 10 \quad 2010 - 11 \quad 2011 - 12 \quad 2012 - 13 \quad 2013 - 14 \quad 2014 - 15 \quad 2015 - 16 \quad 2016 - 17 \quad 2017 - 18 \quad 2018 - 19 \quad 2019 - 20 \quad (N = 355) \quad (N = 353) \quad (N = 359) \quad (N = 365) \quad (N = 377) \quad (N = 377) \quad (N = 377) \quad (N = 383) \quad (N = 359) \quad (N = 337) \quad (N = 331) \quad (N = 383) \quad (N = 388) \quad (N =$





Year	Beginning	Emerging	Meets Expectations/ Maturing	Accomplished	Exemplary
2009-2010	43	52	61	107	91
2010-2011	20	36	63	117	116
2011-2012	12	27	68	125	127
2012-2013	14	34	52	116	149
2013-2014	19	48	92	79	139
2014-2015	10	33	112	75	143
2015-2016	9	42	119	75	131
2016-2017	15	24	91	88	140
2017-2018	14	34	71	80	155
2018-2019	24	54	64	62	131



Divisional Review Committee Ratings 2018-2019 Results for Academic Programs

	Beginnii	ng	Emerging		Maturing		Accomplished		Exemplary	
College of Arts and Humanities		5	-	4		7		8		22
College of Business Administration				4		6	•	4		3
College of Community Innovation and Education		3		18		20		20		12
College of Engineering and Computer Science			*	1		3	**	2		31
College of Graduate Studies		1		4	*	1				
College of Health Professions and Sciences		1						1		8
College of Medicine						4	*	2	•	3
College of Nursing			#	1			*	2	•	2
College of Optics and Photonics							187	1	5 0 0	1
College of Sciences		10		12		6		6		7
College of Undergraduate Studies			ž.	1			*	2		
Rosen College of Hospitality Management		1		3	*	1	(明))	1		
All Academic Programs		21		48		48		49		89



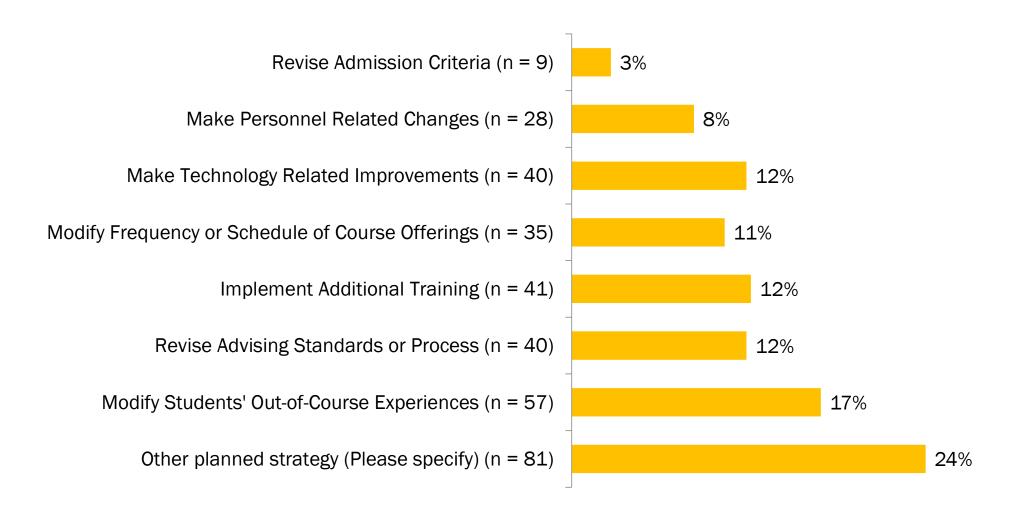
Divisional Review Committee Ratings 2018-2019 Results for Administrative Units

	Beginning		Emerging		Maturing		Accomplished		Exemplary	
Academic Affairs I		2	=	2		8				10
Academic Affairs II						1		1		1
Administration and Finance		1				1			22	5
Communications and Marketing								1	•	1
Facilities and Safety			*	1		1			=	4
Office of Research						1		2		2
President's Division										1
Student Development and Enrollment Services			-	2				7		16
Teaching and Learning			*	1		4		2		2
All Administrative Units		3		6		16	13	3		42



Implemented and Planned Strategies 2018-2019 Results for Academic Programs

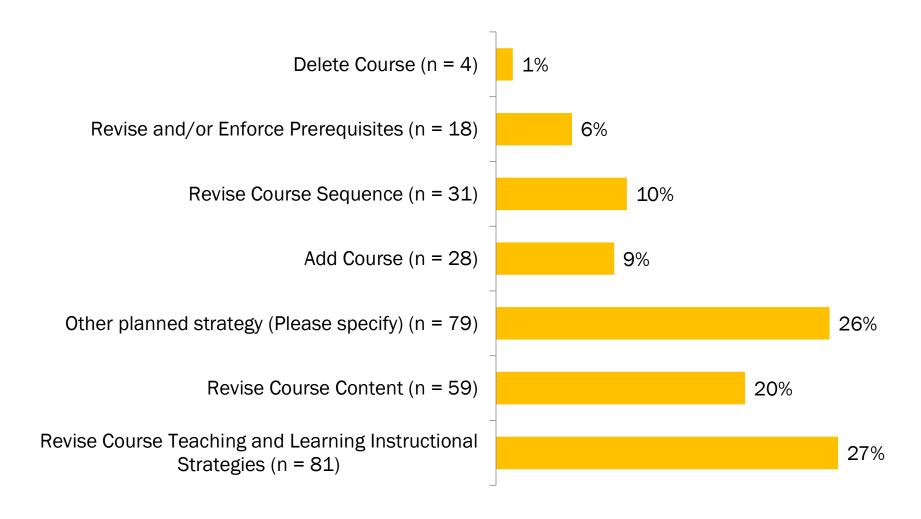
Academic Process Strategies





Implemented and Planned Strategies 2018-2019 Results for Academic Programs

Curriculum and Pedagogic Strategies





Implemented and Planned Strategies 2018-2019 Results for Administrative Units

Operation Strategies

