



### **Key Milestones**

Aligned Strategic Plan	Assessment Rubrics	Enhanced Web Reports	SACSCOC Reaffirmation	Web Enabled Reports	UAC and OEAS Established
2010	2009	2008	2006	2002 1	996-2001

2011	2012	2013	2014	2015-2016	2017-2018
	SACSCOC Fifth Year Report	Assessment Rubrics and Templates; Conducted	Assessment Standard for	SACSCOC Offsite and Onsite Review Committees	Aligned to UCF Collective Impact Strategic Plan



#### Integrated Approach





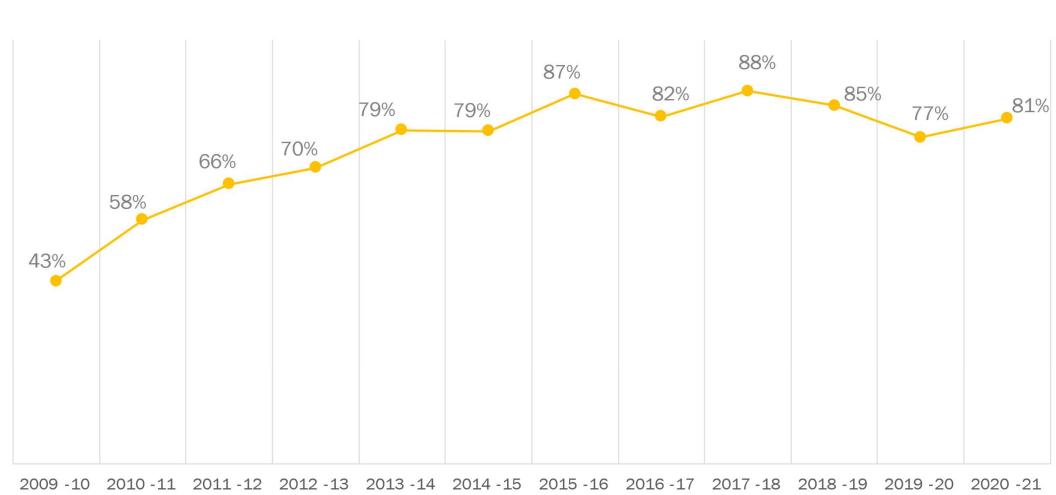
#### Similarities and Differences

IE Assessment	Program Review	Strategic Planning			
Formative	Summative	Integrated; Highly formative and summative			
Evidence-based decisions	Evidence-based decisions	Evidence-based decisions			
Supports continuous quality improvement	Evaluates current status	Integrates current status, ongoing improvements, and future requirements			
Possible budgetary impact	Possible budgetary impact	Major contributor to budgetary decisions			

Opportunity to strengthen alignment of planning processes



# % of Assessment Plans with a Relationship to UCF Strategic Plan



(N = 359)

(N = 365)

(N = 377)

(N = 355) (N = 353)

(N = 334)

(N = 331)

(N = 337)

(N = 373)

(N = 377) (N = 383) (N = 359)





Year	Beginning	Emerging	Meets Expectations	<sup>/</sup> Accomplished	Exemplary
2009-2010	43	52	61	107	91
2010-2011	20	36	63	117	116
2011-2012	12	27	68	125	127
2012-2013	14	34	52	116	149
2013-2014	19	48	92	79	139
2014-2015	10	33	112	75	143
2015-2016	9	42	119	75	131
2016-2017	15	24	91	88	140
2017-2018	14	34	71	80	155
2018-2019	24	54	64	62	131
2019-2020	23	42	70	62	131



## Divisional Review Committee Ratings 2019-2020 Results for Academic Programs

	Beginning		Emerging		Maturing		Accomplished		Exemplary	
College of Arts and Humanities		1	m	3		8		1		27
College of Business Administration			-	4		6		4		3
College of Community Innovation and Education		12		9		14		22		14
College of Engineering and Computer Science						6	(*)	1		30
College of Graduate Studies	•	1	*	1	*	2	1907	1	**	1
College of Health Professions and Sciences		1		2		2		5	*	1
College of Medicine			8	2						7
College of Nursing			*	1	*	1	(*)	1	•	3
College of Optics and Photonics			*	1	×	1				
College of Sciences	3 🔳	7		15		13		6		7
College of Undergraduate Studies						3		1		
Rosen College of Hospitality Management					*	1		4	(4 <b>.</b>	1
All Academic Programs		22		38		57		46		94



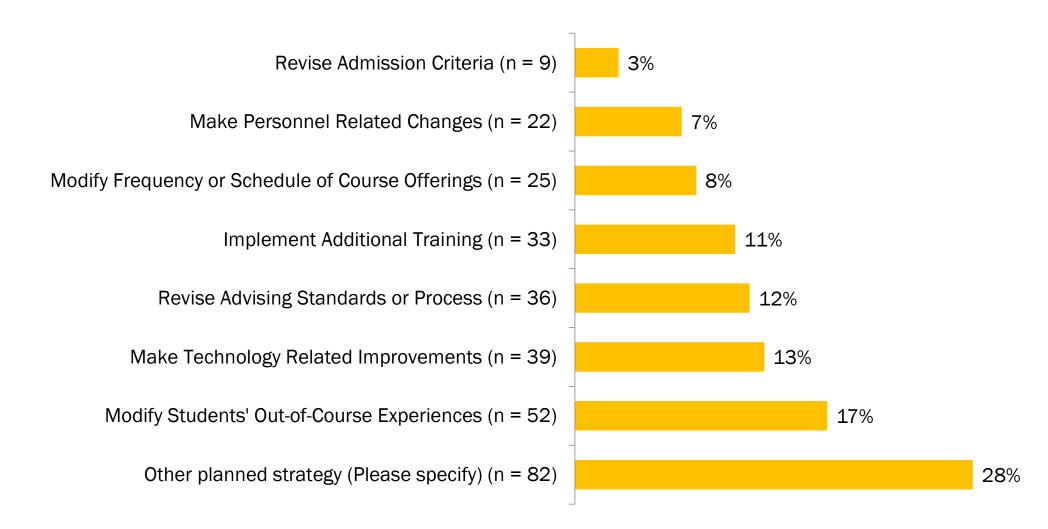
### Divisional Review Committee Ratings 2019-2020 Results for Administrative Units

	Beginning		Emerging		Maturing		Accomplished		Exemplary	
Academic Affairs I			2	3		5		2	. J	15
Administrative DRC						2		1		5
Division of Teaching and Learning						5		4		1
Office of Research				1				1		3
President's Division									•	1
Student Development and Enrollment Services	•	1				1		8		12
All Administrative Units		1	-	4		13		16		37



## Implemented and Planned Strategies 2019-2020 Results for Academic Programs

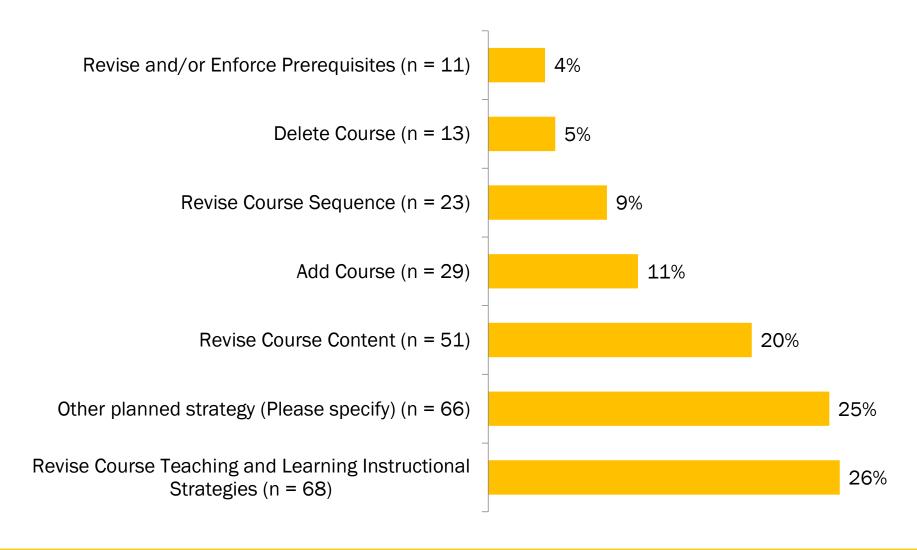
#### Academic Process Strategies





## Implemented and Planned Strategies 2019-2020 Results for Academic Programs

#### Curriculum and Pedagogic Strategies





### Implemented and Planned Strategies 2019-2020 Results for Administrative Units

#### **Operation Strategies**

