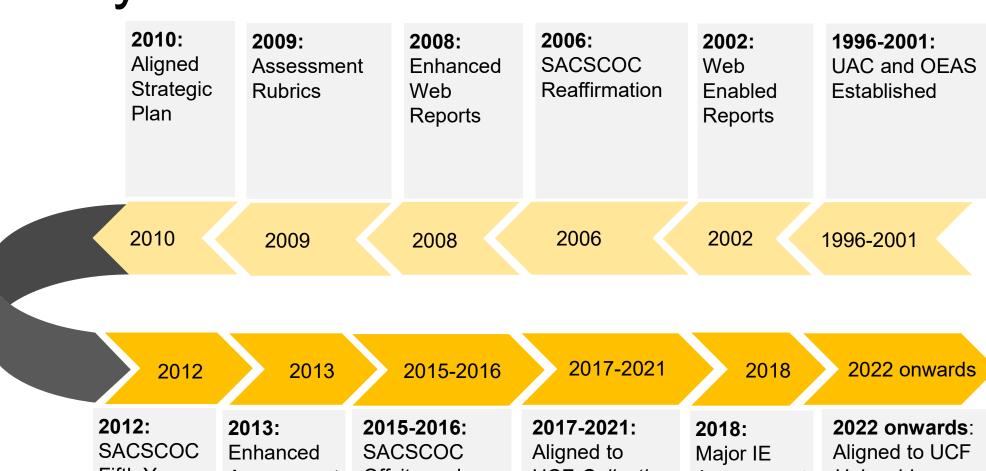




### **Key Milestones**



2012:
SACSCOC
Fifth Year
Report

2013:
Enhanced
Assessment
Rubrics and
Templates;
Conducted
Assessment
Audits

2015-2016: SACSCOC nt Offsite and onsite Review Committees

Aligned to
UCF Collective
Impact
Strategic Plan

2018:
Major IE
Assessment
system
upgrade
completed

Aligned to UCF
Unleashing
Potential
Strategic Plan



### Integrated Approach





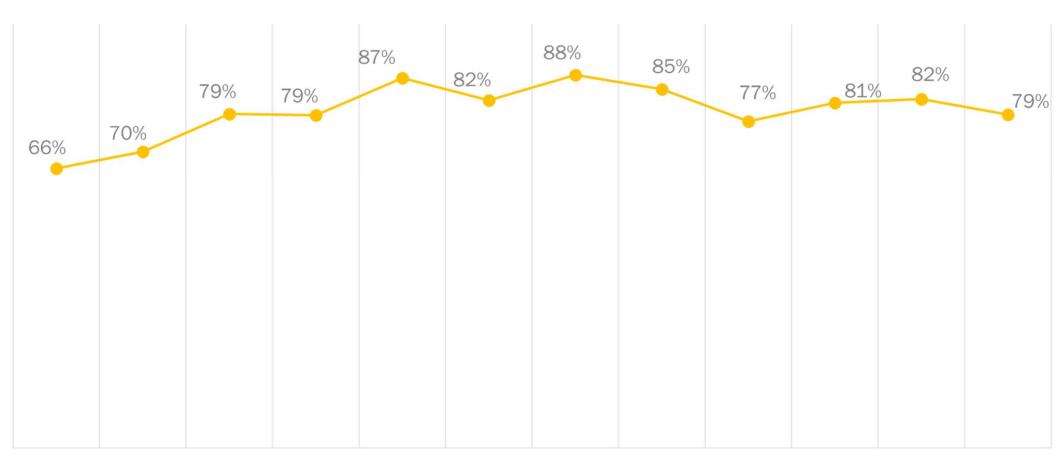
#### Similarities and Differences

IE Assessment	Program Review	Strategic Planning
Formative	Summative	Integrated; Highly formative and summative
Evidence-based decisions	Evidence-based decisions	Evidence-based decisions
Supports continuous quality improvement	Evaluates current status	Integrates current status, ongoing improvements, and future requirements
Possible budgetary impact	Possible budgetary impact	Major contributor to budgetary decisions

Opportunity to strengthen alignment of planning processes



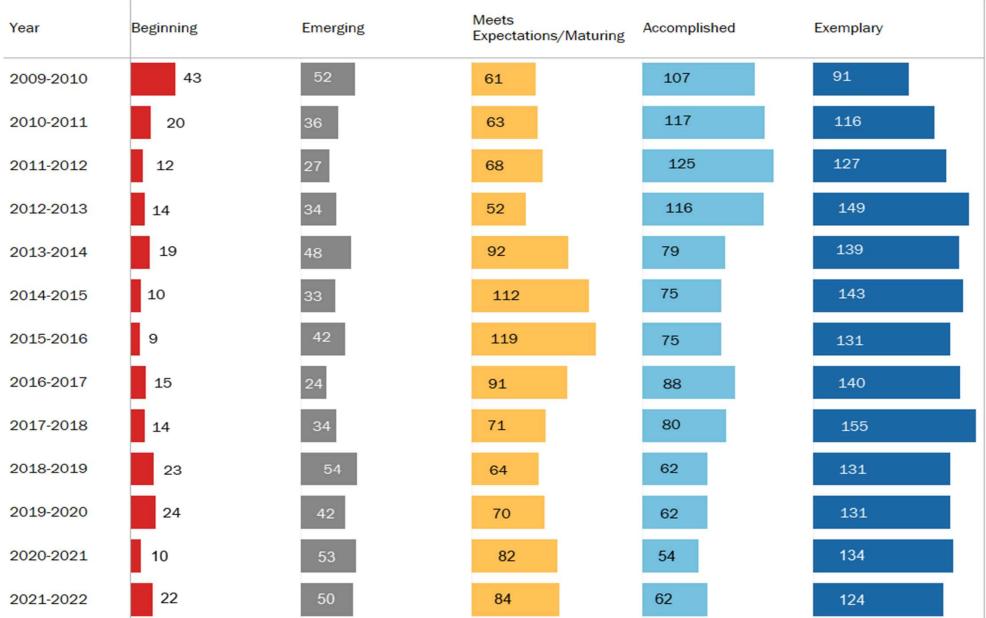
# % of Assessment Plans with a Relationship to UCF Strategic Plan



 $2011-12 \quad 2012-13 \quad 2013-14 \quad 2014-15 \quad 2015-16 \quad 2016-17 \quad 2017-18 \quad 2018-19 \quad 2019-20 \quad 2020-21 \quad 2021-22 \quad 2022-23 \quad (N=359) \quad (N=365) \quad (N=377) \quad (N=373) \quad (N=377) \quad (N=383) \quad (N=383) \quad (N=337) \quad (N=334) \quad (N=344) \quad (N=333) \quad (N=383) \quad (N=388) \quad (N=3$ 









## Divisional Review Committee Ratings 2021-2022 Results for Academic Programs

	Beginning		Emerging		Maturing		Accomplished		Exemplary	
College of Arts and Humanities		1		1		16		7		16
College of Business Administration	-	4		1		2		10		
College of Community Innovation and Education		6		7		26		11		24
College of Engineering and Computer Science		1		6		4		1		31
College of Graduate Studies				3		3				
College of Health Professions and Sciences				1		3				7
College of Medicine				4		1				6
College of Nursing								2		4
College of Optics and Photonics						2				
College of Sciences		4		18		10		11		6
College of Undergraduate Studies						1		1		1
General Education Program		1								
Rosen College of Hospitality Management				2		1		4		
All Academic Programs		17		43		69		47		95



## Divisional Review Committee Ratings 2021-2022 Results for Administrative Units

	Beginning		Emerging		Maturing		Accomplished		Exemplary	
Academic Affairs I	•	1		5		7		2		10
Administrative DRC	•	2				1		1		2
Division of Student Learning and Academic Services	•	1		1		6	-	1		2
Office of Research								2		3
President's Division										1
Student Development and Enrollment Services	-	1		1		1		9		11
All Administrative Units		5		7		15		15		29

Note: Two administrative units in 2021-2022 were not rated due to university organizational changes.



## Implemented and Planned Strategies 2021-2022 Results for Academic Programs

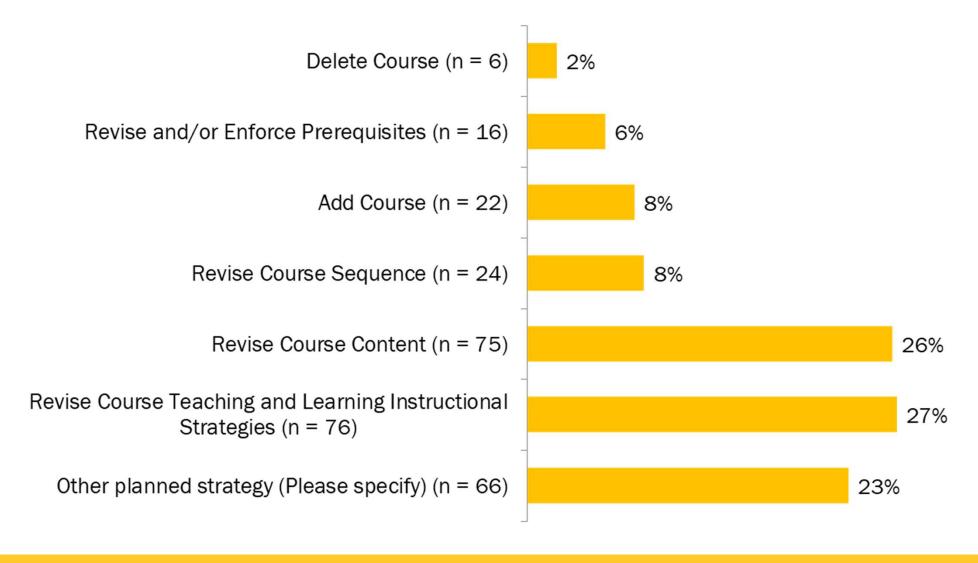
#### Academic Process Strategies





## Implemented and Planned Strategies 2021-2022 Results for Academic Programs

#### Curriculum and Pedagogic Strategies





### Implemented and Planned Strategies 2021-2022 Results for Administrative Units

#### **Operation Strategies**

