

University of Central Florida

UCF Quality of Life Survey Spring 2005

Deans, Directors and Chairs Meeting

November 18, 2005

Women's Research Center

Diversity and Inclusiveness Counsel

Operational Excellence and Assessment Support





Agenda



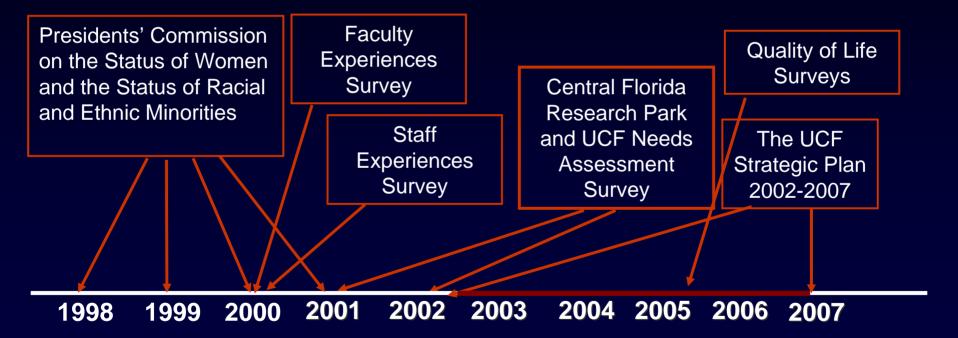
- background and survey methodology
- key findings
- preview of results
 - experience in college, department or unit
 - perceptions of chair, director or supervisor
 - department and university climate
 - faculty mentoring
- UCF directions
- deeper analysis requests





Time Line of Related Initiatives at UCF









Methodology



- response to Strategic Initiative 10: Enhance UCF Community
- Women's Research Center and OEAS plan and draft surveys for 3 groups: faculty, A&P, and staff:
 - items reflected previous surveys
 - items derived from other universities' instruments
- review process for survey development:
 - 3 advisory councils; people who would give feedback:
 - content of items (expertise in topic areas)
 - item construction (expertise in survey development)
- web delivery and paper English and Spanish
 - personal e-mail letters; 2 follow up requests
 - president's letter of introduction





Survey Respondents



UCF Community Spring 2005

Faculty

n = 575

Response rate: 36%

A&P

n = 368

Response rate: 44%

USPS & OPS

n = 713

Response Rate: 29%





Key Findings



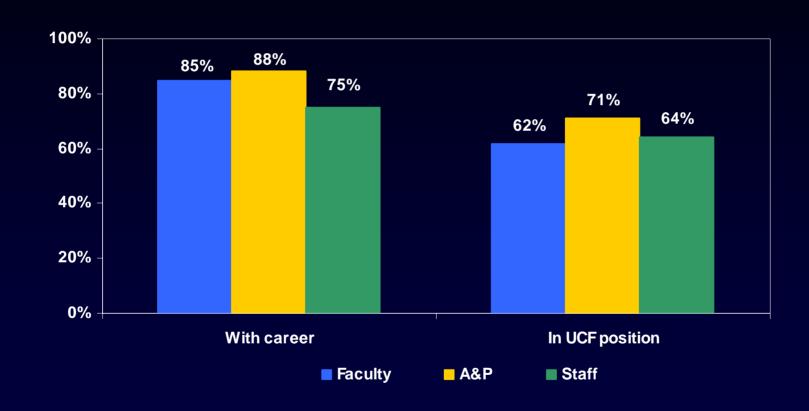
- All personnel are generally satisfied in their departments and units; A & P are the most satisfied.
- There are differences between groups in perceptions of quality and maintenance of physical environment.
- Faculty who are mentored (in many areas) are satisfied with their mentoring.
- There are some gender and ethnic minority group differences among faculty.
- All personnel indicate their departments and units are tolerant of all groups.





General Satisfaction





5-pt scale:

Positive: very satisfied and satisfied

Neutral: neutral

Negative: not at all satisfied and not satisfied





University of Central Florida

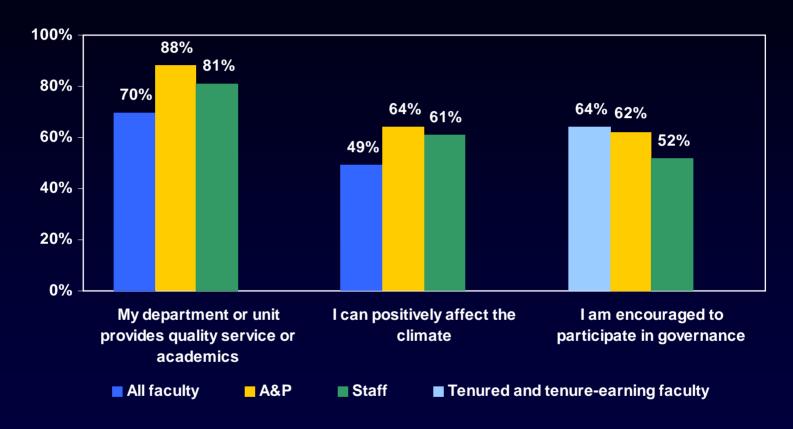
Experience in College, Department or Unit





Perceptions of Impact





Closer look



5-pt scale:

Positive: strongly agree and agree Neutral: neither agree nor disagree

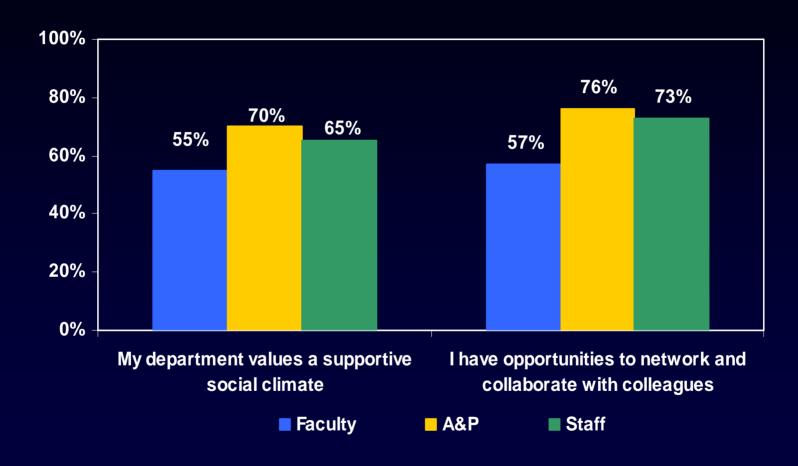
Negative: strongly disagree and disagree





Climate Factors: Interpersonal Relations







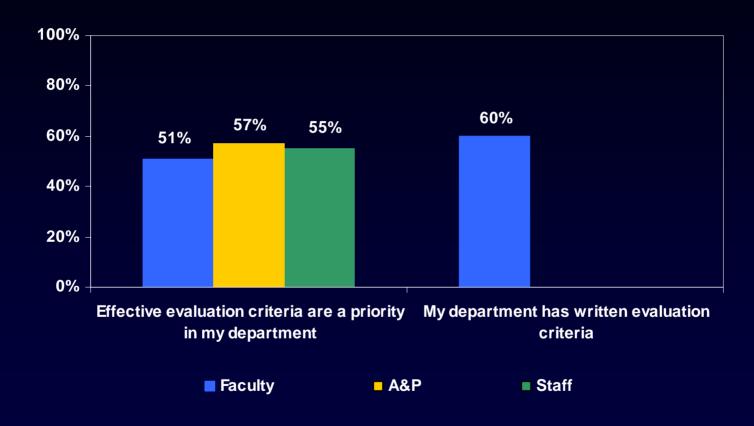
Positive: strongly agree and agree Neutral: neither agree nor disagree





Department Evaluation of Performance







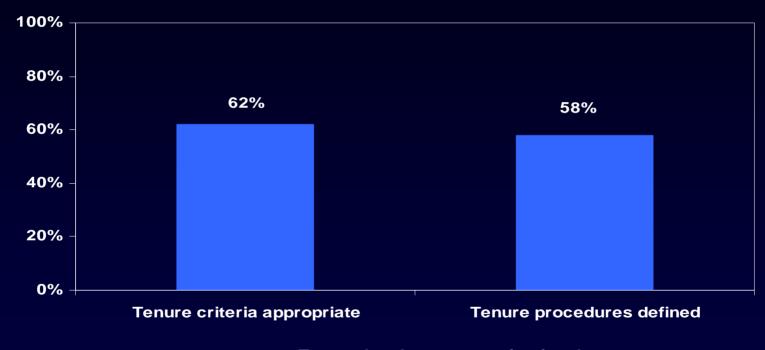
Positive: strongly agree and agree Neutral: neither agree nor disagree





Department Evaluation of Performance





■ Tenured and tenure-earning faculty



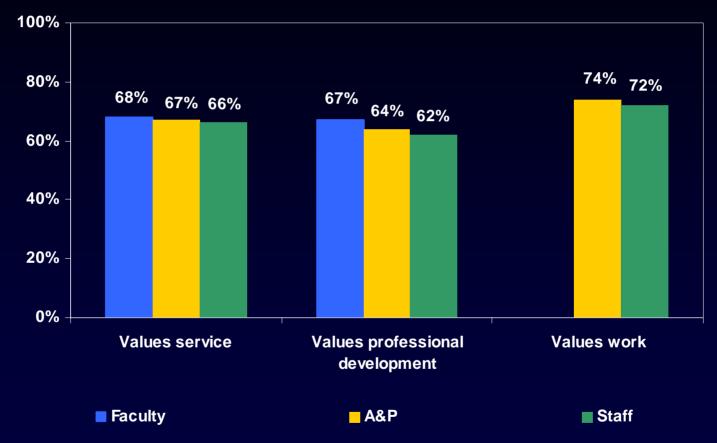
Positive: strongly agree and agree Neutral: neither agree nor disagree





Perception of Chair, Director or Supervisor







Positive: strongly agree and agree

Neutral: neither agree nor disagree

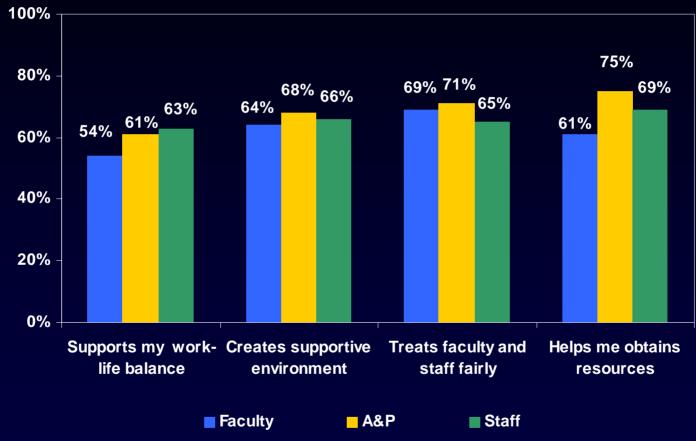
Negative: strongly disagree and disagree

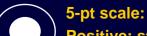




Perception of Chair, Director or Supervisor







Positive: strongly agree and agree Neutral: neither agree nor disagree





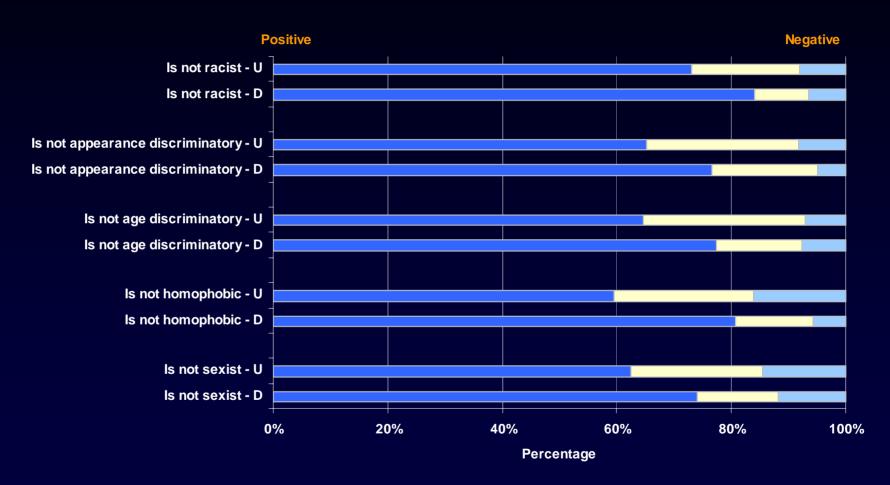
University of Central Florida

University and Department Climate





University – Department Climate Comparison: Faculty





Bi-polar 5 pt. scale: Positive: 5 and 4

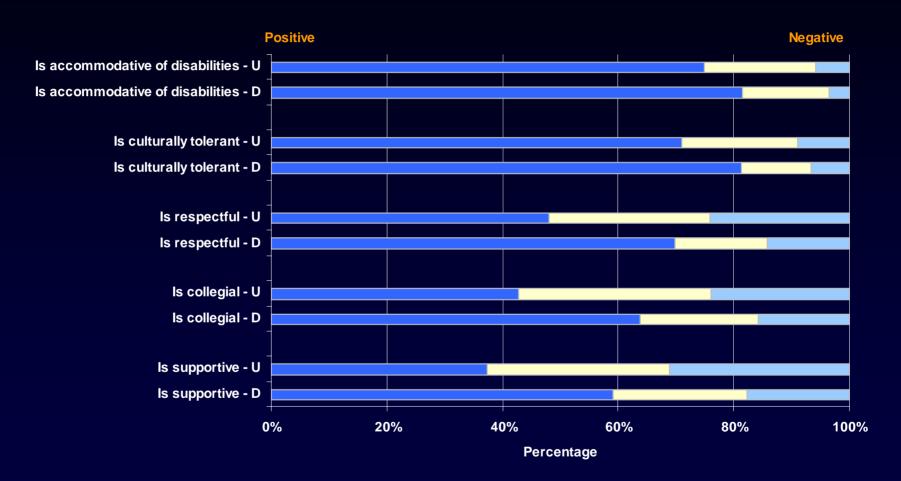
Neutral: 3

Negative: 2 and 1





University – Department Climate Comparison: Faculty





Bi-polar 5 pt. scale: Positive: 5 and 4

Neutral: 3

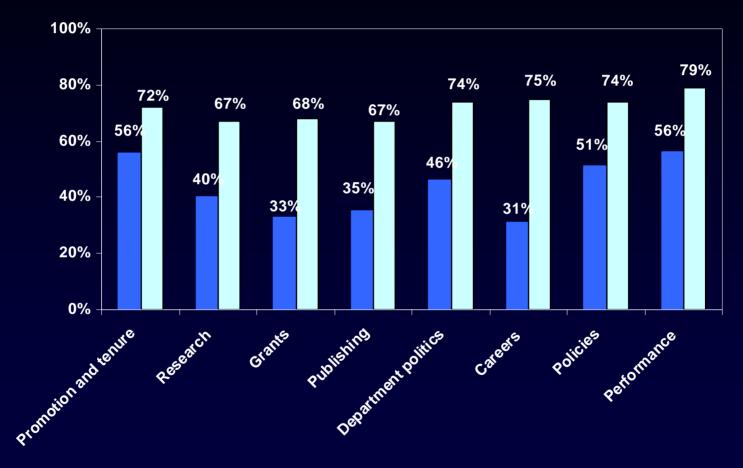
Negative: 2 and 1

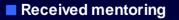




Faculty Mentoring







■ %Positive







UCF Directions



- focused presentations for UCF constituents
 - deans, directors and chairs
 - faculty
 - staff
 - strategic initiative coordinators
- conduct focus groups
 - clarify results
 - obtain additional faculty feedback
- work within strategic planning process
 - SI 3: Research and Creative Activities
 - SI 7: Collaboration
 - SI 10: UCF Community





Deeper Analysis and Information



- submit specialized analysis requests
 - gender, ethnic and college group differences
- contact: Dr. Patrice Lancey email: plancey@mail.ucf.edu phone: 407-882-0279
- survey instruments
 - faculty survey:
 - http://iaaweb.ucf.edu/survey/faculty_quality.htm
 - A&P survey:
 - http://www.iaaweb.ucf.edu/survey/adminpers_quality.htm
 - staff survey:
 - http://www.iaaweb.ucf.edu/survey/staff_quality.htm

