

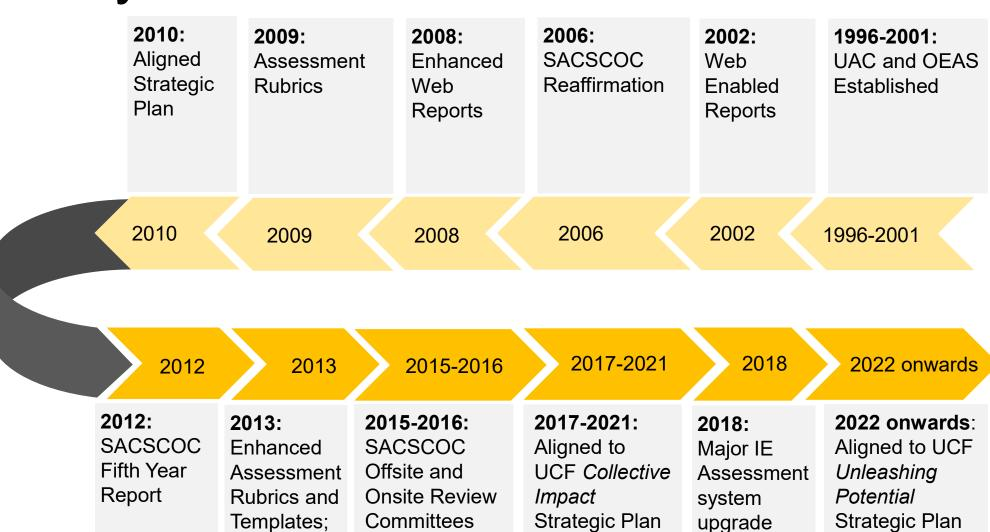


Key Milestones

Conducted

Audits

Assessment



completed



Integrated Approach





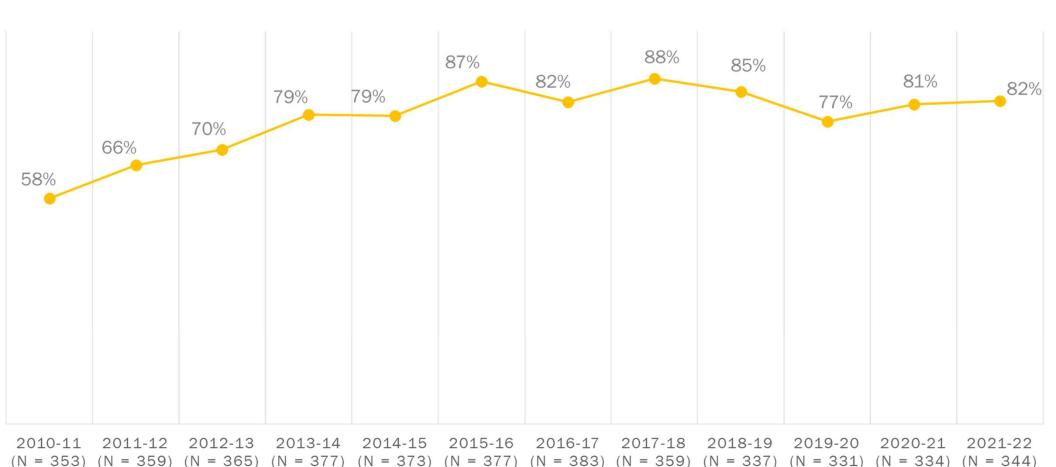
Similarities and Differences

IE Assessment	Program Review	Strategic Planning
Formative	Summative	Integrated; Highly formative and summative
Evidence-based decisions	Evidence-based decisions	Evidence-based decisions
Supports continuous quality improvement	Evaluates current status	Integrates current status, ongoing improvements, and future requirements
Possible budgetary impact	Possible budgetary impact	Major contributor to budgetary decisions

Opportunity to strengthen alignment of planning processes



% of Assessment Plans with a Relationship to UCF Strategic Plan







Year	Beginning	Emerging	Meets Expectations/Maturing	Accomplished	Exemplary
2009-2010	43	52	61	107	91
2010-2011	20	36	63	117	116
2011-2012	12	27	68	125	127
2012-2013	14	34	52	116	149
2013-2014	19	48	92	79	139
2014-2015	10	33	112	75	143
2015-2016	9	42	119	75	131
2016-2017	15	24	91	88	140
2017-2018	14	34	71	80	155
2018-2019	23	54	64	62	131
2019-2020	24	42	70	62	131
2020-2021	10	53	82	54	134



Divisional Review Committee Ratings 2020-2021 Results for Academic Programs

	Beginning Emerging		ng	Maturir	ng	Accomplished		Exemplary		
College of Arts and Humanities			=	4		9		5		22
College of Business Administration		2		4		10		1		
College of Community Innovation and Education		1		17		26		15		15
College of Engineering and Computer Science		2		5		3		1		29
College of Graduate Studies				4		1		1		
College of Health Professions and Sciences						1		2		8
College of Medicine						1		4		4
College of Nursing						2		2		2
College of Optics and Photonics				2						
College of Sciences		5		14		12		6		11
College of Undergraduate Studies						1		2		
Rosen College of Hospitality Management						2		3		1
All Academic Programs		10		50		68		42		92



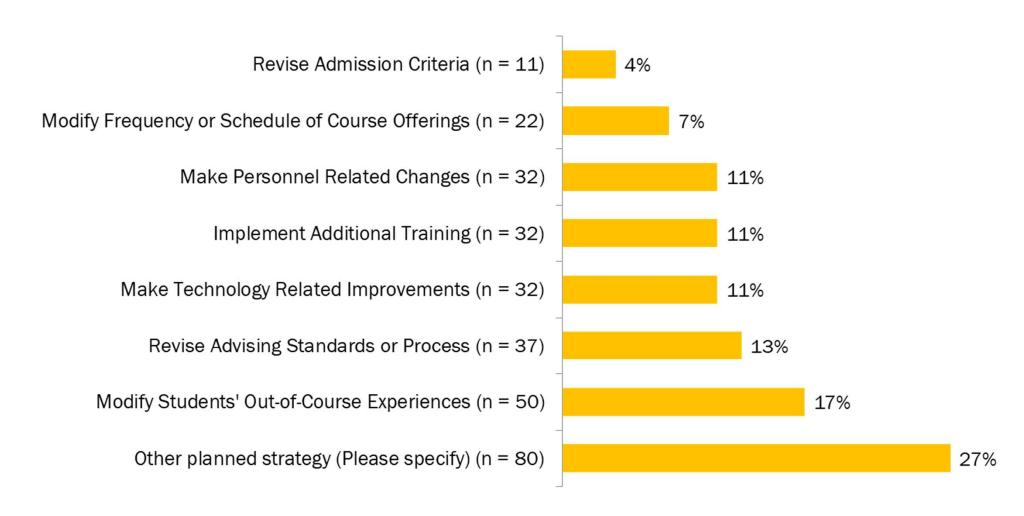
Divisional Review Committee Ratings 2020-2021 Results for Administrative Units

	Beginning	Emerging		Maturing		Accomplis	Exemplary		
Academic Affairs I					6		4		15
Administrative DRC					2		1		5
Division of Student Learning and Academic Services		-	2	-	4		2		2
Office of Research						•	1		4
President's Division									1
Student Development and Enrollment Services			1		2		4		15
All Administrative Units			3		14		12		42



Implemented and Planned Strategies 2020-2021 Results for Academic Programs

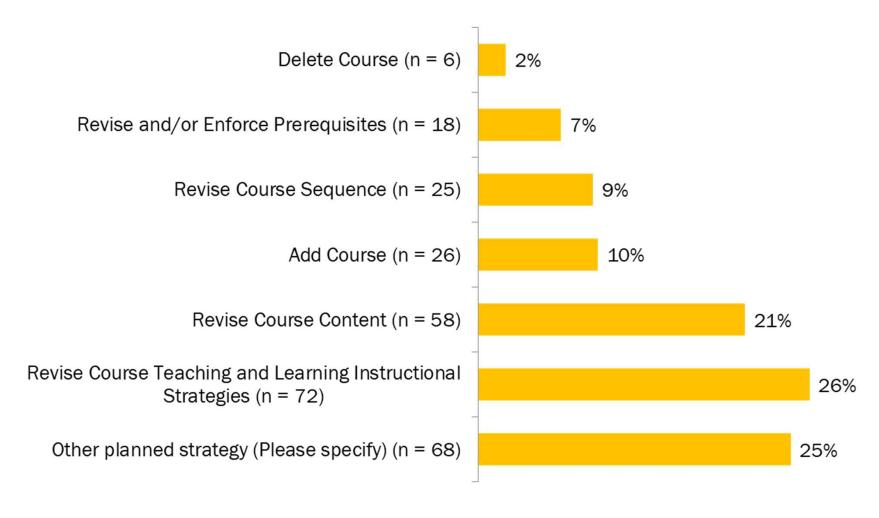
Academic Process Strategies





Implemented and Planned Strategies 2020-2021 Results for Academic Programs

Curriculum and Pedagogic Strategies





Implemented and Planned Strategies 2020-2021 Results for Administrative Units

Operation Strategies

